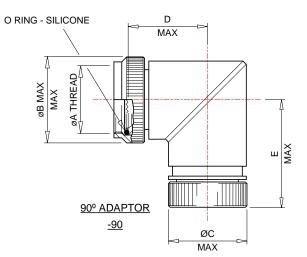
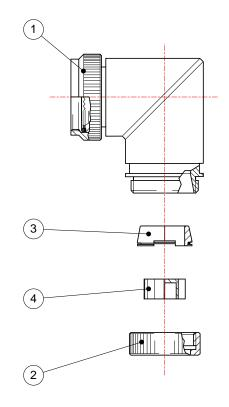
CUSTOMER DRAWING

REV: DATE: A Aug 21, 2008





© 2008 Tyco Electronics. All rights reserved.

₹ _{Тусо}	Electronic	Wire and Harnes 300 Constitution Drive Menio Park, CA 9402	HEXASHIELD ADAPTOR FOR CODE 41 CONNECTORS PLAIN CLAMPING NUT			
UNLESS OTHERWISE SPECIFIED DIMENSIONS ARE IN MILLIMETERS. INCH DIMENSIONS ARE SHOWN IN BRACKETS		Tyco Electronics reserves the right to amend this drawing at any time. Users should evaluate the suitability of the product for their application.		DOCUMENT NO. HEX41L-KC-90-YY-AY-1		
DRAWN: IRT	DATE: JAN 08	CAGE CODE: 06090	DCR # ECO-08-019355	FILE: 87004/41L-90	SCALE: NONE	SHEET: 1 OF 3

If this document is printed it becomes uncontrolled. Check for the latest revision.

CUSTOMER DRAWING

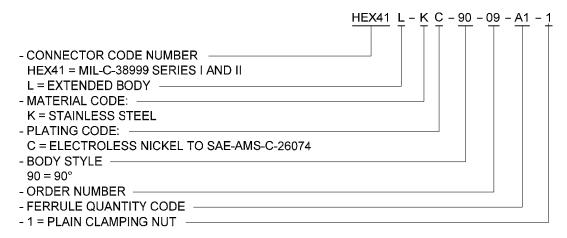
KIT DESCRIPTION

ITEM	DESCRIPTION	MATERIAL
1	BODY ASSEMBLY	STAINLESS STEEL
2	CLAMPING NUT - PLAIN	STAINLESS STEEL
3	CONIC RING	STAINLESS STEEL
4	STAR - PLAIN	STAINLESS STEEL

TABLE OF DIMENSIONS

Order Number	Shell Size		ØA Thread UNEF 2B	ØВ Мах	ØC Max	D Max	E Max	Ferrule Quantity
	Ser	Ser						
	I	11						Standard
09	09	08	0.4375"-28	19.0	17.5	22.5	30.5	1
				[0.75"]	[0.69"]	[0.98]	[1.20"]	
11	11	10	0.5625"-24	22.0	21.5	24.0	32.0	2
				[0.87"]	[0.85"]	[0.94]	[1.26"]	
13	13	12	0.6875"-24	25.5	22.5	26.0	34.0	3
				[1.00"]	[0.89"]	[1.02"]	[1.34"]	

PART NUMBERING



© 2008 Tyco Electronics. All rights reserved.

≇ _{Тусо}	Electronic	Wire and Harner 300 Constitution Dri Menlo Park, CA 940	HEXASHIELD ADAPTOR FOR CODE 41 CONNECTORS PLAIN CLAMPING NUT			
UNLESS OTHERWISE SPECIFIED DIMENSIONS ARE IN MILLIMETERS. INCH DIMENSIONS ARE SHOWN IN BRACKETS		Tyco Electronics reserves the right to amend this drawing at any time. Users should evaluate the suitability of the product for their application.		DOCUMENT NO. HEX41L-KC-90-YY-AY-1		
DRAWN: IRT	DATE: JAN 08	CAGE CODE: 06090	DCR # ECO-08-019355	FILE: 87004/41L-90	SCALE: NONE	SHEET: 2 OF 3

If this document is printed it becomes uncontrolled. Check for the latest revision.

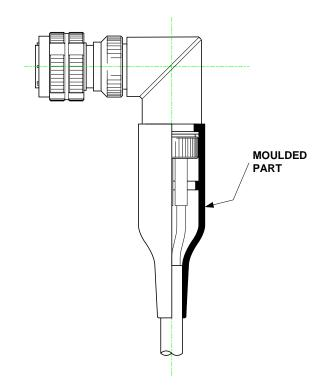
CUSTOMER DRAWING

APPLICATION

- These adaptors are designed to be mounted on the following connectors:

MIL-DTL-38999 Series I and II

- They are qualified to the Raychem specification RB-114, when installed on metallic Mil-Specification circular connectors only.
- They are designed primarily for open wire bundle installation but are also designed to accept Raychem heat shrink moulded parts where strain relief is required see illustration.



- Use in conjunction with ferrules HET-A-0XX, which are purchased separately. Refer to HET-A-0XX S.C.D. for relevant selection details.

INSTALLATION

-See Installation Procedure RPIP-696-04 (straight bodies) or RPIP-696-07 (45° and 90° bodies) for assembly. -See Installation Procedure RPIP-696-00 for shield termination.

PACKAGING

- All components are supplied in a plastic bag.

NOTES!

- 1. Item 4 Star is not supplied with Hexashield Order Number 09.
- 2. Assembly is to be permanently marked with Code Identity Number and Part Number. (e.g. 06090 HEX41L-KC-90-09-A1-1)

© 2008 Tyco Electronics. All rights reserved.

≇ _{Тусо}	Electronic	Wire and Harnes 300 Constitution Drive Menio Park, CA 9402	HEXASHIELD ADAPTOR FOR CODE 41 CONNECTORS PLAIN CLAMPING NUT			
UNLESS OTHERWISE SPECIFIED DIMENSIONS ARE IN MILLIMETERS. INCH DIMENSIONS ARE SHOWN IN BRACKETS		Tyco Electronics reserves the right to amend this drawing at any time. Users should evaluate the suitability of the product for their application.		DOCUMENT NO. HEX41L-KC-90-YY-AY-1		
DRAWN: IRT	DATE: JAN 08	CAGE CODE: 06090	DCR # ECO-08-019355	FILE: 87004/41L-90	SCALE: NONE	SHEET: 3 OF 3

If this document is printed it becomes uncontrolled. Check for the latest revision.